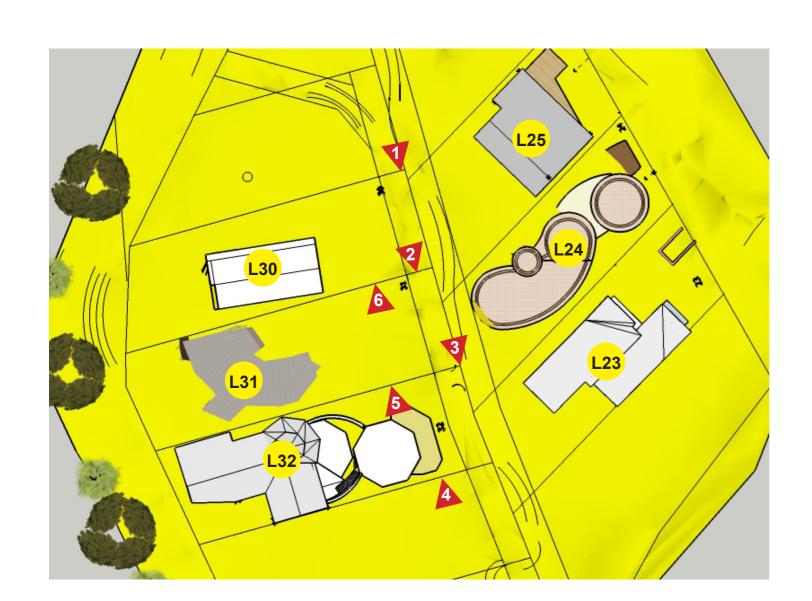
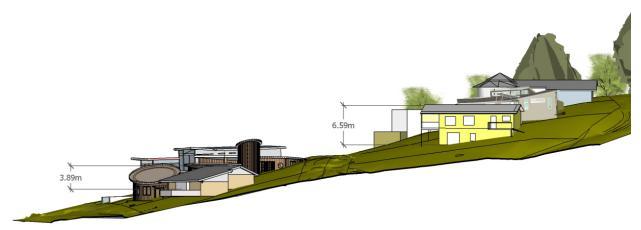


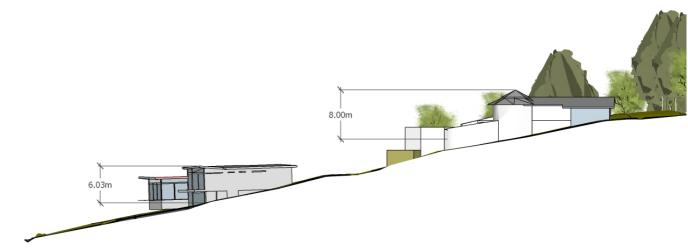
Central Syncarpia - Lots: 23, 24, 25, 30, 31, 32





Elevation 1 – Building Envelope Lots 25 & 30





Elevation 3 – Building Envelope Lots 23 & 32

Drawn by: Tom Gillan 9/17



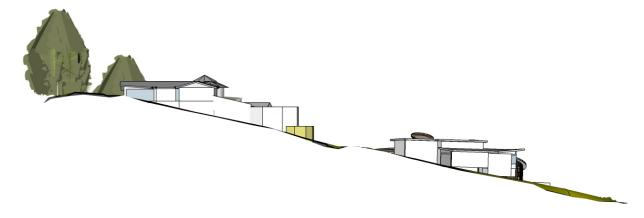
Central Syncarpia - Lots: 23, 24, 25, 30, 31, 32




North view



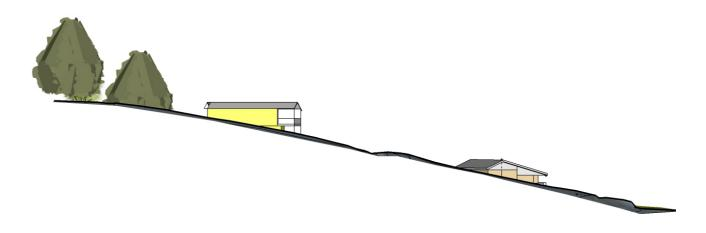
Shadows for 12 noon June 21



Elevation 4 – Building Envelope Lots 32 & 23



Elevation 5– Building Envelope Lots 31 & 24



Elevation 6 – Building Envelope Lots 30 & 25

Drawn by: Tom Gillan 9/17